
Vishay Tedea-Huntleigh



Low Profile Aluminum Load Cell



FEATURES

- · Capacities 1- 250kg
- Aluminum construction
- Single point 400 x 400mm platform
- OIML R60 and NTEP approved
- · IP66 protection
- · Available with metric and UNC threads

OPTIONAL FEATURES

- EEx ia IIC T4 hazardous area approval
- FM approval available

DESCRIPTION

Model 1042 is a low profile single point load cell designed for direct mounting of low cost weighing platforms.

Its small physical size, combined with high accruracy and low cost, makes this load cell ideally suited for retail, bench and counting scales.

Capacities of 5kg and above are supplied as standard in anodized aluminum. This high accuracy load cell is approved to NTEP and other stringent approval standards, including OIML R60.

A humidity resistant protective coating assures long term stability over the entire compensated temperature range.

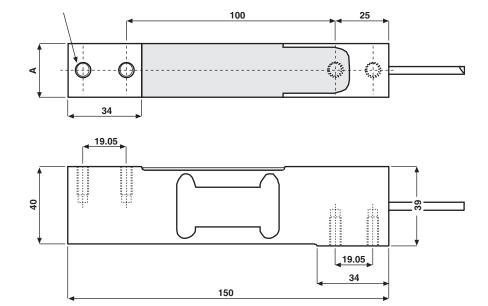
The two additional sense wires feed back the voltage reaching the load cell. Complete compensation of changes in lead resistance due to temperature change and/or cable extenstion, is achieved by feeding this voltage into the appropriate electronics.

APPLICATIONS

- Bench scales
- · Counting scales
- · Grocery scales

OUTLINE DIMENSIONS in millimeters

Capacity, kg	Α
1 - 30	20
50 - 250	25.4



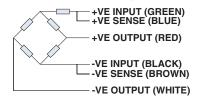
Document Number: 12010 Revision: 26-Jul-06

SPECIFICATIONS

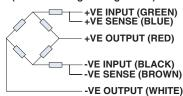
PARAMETER	VALUE				UNITS
Rated capacity-R.C. (E _{max})	1, 3, 5, 7, 10, 15, 20, 30, 50, 75, 100, 150, 250***				kg
NTEP/OIML Accuracy class	NTEP	Non-Approved	C3*	C6**	
Maximum no. of intervals (n)	5000 single	1000	3000	6000****	
Y = E _{max} /V _{min}	10000	3333	15000	15000	Maximum available
Rated output-R.O.	2.0				mV/V
Rated output tolerance	0.2			±mV/V	
Zero balance	0.2			+mV/V	
Zero Return, 30 min.	0.0330	0.0300	0.0170	0.0083	±% of applied load
Total Error (per OIML R60)	0.0200	0.0500	0.0200	0.0100	±% of rated output
Temperature effect on zero	0.0023	0.0100	0.0023	0.0024	±% of rated output/°C
Temperature effect on output	0.001	0.0030	0.0010	0.00058	±% of applied load/°C
Eccentric loading error	0.0057	0.0085	0.0049	0.0024	±% of rated load/cm
Temperature range, compensated	-10 to +40			°C	
Temperature range, safe	-20 to +70			°C	
Maximum safe central overload	150				% of R.C.
Ultimate central overload	300				% of R.C.
Excitation, recommended	10				Vdc or Vac rms
Excitation, maximum	15			Vdc or Vac rms	
Input impedance	415±15				Ohms
Output impedance	350±3				Ohms
Insulation resistance	>2000				Mega-Ohms
Cable length	1****			m	
Cable type	6wire, PVC, single floating screen			Standard	
Construction	Plated (Anodize) aluminum				
Environmental protection	IP66				
Platform size (max)	400 x 400			mm	
Recommended torque	Up to 30kg: 7.0 35kg & up: 10.0			N*m	

- 50% utilization
- ** 60% utilization
- 1kg is not approved by OIML, 150 and 250kg are not approved by NTEP
- 20kg and up are 2 sided and the cable goes out of the side
- 6000 divisions from 20kg to 100kg

WIRING SCHEMATIC DIAGRAM (unbalanced bridge configuration)



WIRING SCHEMATIC DIAGRAM (balanced bridge configuration)



VISHAY TRANSDUCERS (VT) SALES OFFICES

VT Americas City of Industry, CA PH: +1-626-858-8899 FAX: +1-626-332-3418 vt.us@vishaymg.com

> VT Netherlands Breda

PH: +31-76-548-0700 FAX: +31-76-541-2854 vt.nl@vishaymg.com

VMG UK Basingstoke

PH: +44-125-646-2131 FAX: +44-125-647-1441 vt.uk@vishaymg.com

VMG Israel Netanya PH: +972-9-863-8888 FAX: +972-9-863-8800 vt.il@vishaymg.com

VMG Germany Heilbronn

PH: +49-7131-3901-260 FAX: +49-7131-3901-2666 vt.de@vishaymg.com

VT China Tianjin PH: +86-22-2835-3503 FAX: +86-22-2835-7261 vt.prc@vishaymg.com

VMG France Chartres

PH: +33-2-37-33-31-20 FAX: +33-2-37-33-31-29 vt.fr@vishaymg.com

VT Taiwan* Taipei

PH: +886-2-2696-0168 FAX: +886-2-2696-4965 vt.roc@vishaymg.com *Asia except China

Document Number: 12010

Revision: 26-Jul-06

Legal Disclaimer Notice



Vishay

Notice

Specifications of the products displayed herein are subject to change without notice. Vishay Intertechnology, Inc., or anyone on its behalf, assumes no responsibility or liability for any errors or inaccuracies.

Information contained herein is intended to provide a product description only. No license, express or implied, by estoppel or otherwise, to any intellectual property rights is granted by this document. Except as provided in Vishay's terms and conditions of sale for such products, Vishay assumes no liability whatsoever, and disclaims any express or implied warranty, relating to sale and/or use of Vishay products including liability or warranties relating to fitness for a particular purpose, merchantability, or infringement of any patent, copyright, or other intellectual property right.

The products shown herein are not designed for use in medical, life-saving, or life-sustaining applications. Customers using or selling these products for use in such applications do so at their own risk and agree to fully indemnify Vishay for any damages resulting from such improper use or sale.

www.vishay.com Revision: 08-Apr-05